SG13-TD325/WP3 **STUDY GROUP 13**

Original: English

Question(s): Geneva, 14-25 October 2019 16/13

TD

Source: **Editors**

Draft new Recommendation ITU-T Y.OBF trust: "Open Bootstrap Framework Title:

enabling trustworthy networking and services for distributed diverse ecosystems"

Purpose: Proposal

Contact: Abhay Shanker Verma Tel: +91 9868138506

> TEC E-mail: as.verma@gov.in

India

Tel: +919868136990 Ranjana Sivaram **Contact:**

E-mail: ranjana.sivaram@gov.in TEC India

Sharad Arora Tel: +91 9212109999 **Contact:**

> Sensorise Digital Services Pvt Ltd E-mail: sharad.arora@sensorise.net

India

Keywords: Output document; Y.OBF trust; Q16/13; October 2019

Abstract: This document is the initial output document for draft Recommendation Y.OBF_trust

This document is the baseline text of draft Recommendation ITU-T Y.OBF trust: "Open Bootstrap Framework enabling trustworthy networking and services for distributed diverse ecosystems. This document is based on following contribution.

C-0789 India	Framework	or new work item on enabling trustworthy distributed diverse ecos	networking and	
--------------	-----------	---	----------------	--

- Proposal of the contribution
- The contribution proposed initiating a new work item titled "Open Bootstrap Framework enabling trustworthy networking and services for distributed diverse ecosystems" for the consideration by WP3 in SG13. It intended to describe a trust framework that can benefit a diverse ecosystem of industry use cases by reusing the secure element embedded in the connectivity element of devices to authenticate the device towards a wide array of Third Party applications and services.
- Meeting result
- The meeting basically agreed to start this new work item.

Draft new Recommendation ITU-T Y.OBF_trust

Open Bootstrap Framework enabling trustful devices, applications and services for distributed diverse ecosystems

Summary

(Editor's Note: This element is placed before the main body of the Recommendation. It provides a brief overview of the purpose and contents of the Recommendation, thus permitting readers to judge its usefulness for their work)

Draft Recommendation ITU-T Y.OBF_trust describes an Open Bootstrap Framework (OBF), which includes an OBF Client, an OBF Authentication Server, an OBF Resource Server and four Reference Points. It unfolds a bootstrapping architecture and a description of the OBF elements, reference points, mechanisms and workflows for the mutual authentication between Connected Devices, Applications and Service Providers.

The objective of the OBF is to provide security bootstrapping to devices for the purpose of extending trustful services to any Application/ Service Provider by re-using the Secure Element and trustful networking capabilities of the network technology layer.

The Recommendation is relevant to Network Operators, M2M Service Providers and Applications/ Services Providers for deployment of secure services in the emerging 5G/ Smart Cities/ IoT Application/ Services domain.

Keywords

Authentication Framework, Bootstrapping, Connected Services, Constrained Devices, Machine KYC, Machine to Machine Service Provider, OBF (Open Bootstrap Framework), OBF Proxy, OBF Key Management System, oneM2M, RADIUS, Resource Server, Root of Trust, Secure Element, Session Keys, Third Party Service Providers, Trust Framework

- 3 -SG13-TD325/WP3

Contents

			Page
1	Scope	e	5
2	Refer	rences	5
3	Dofin	nitions	5
3	3.1	Terms defined elsewhere	
	3.1	Terms defined in this Recommendation	
	3.2	Terms defined in this Recommendation	0
4	Abbre	eviations and acronyms	7
5	Conv	entions	8
6	Introd	duction and Overview of the Open Bootstrap Framework	8
	6.1 O	BF Reference Architecture	8
	6.2 O	BF Trust Framework	9
7	Requi	irements	10
	7.1	Requirements of usability by various actors	
	7.2	Requirements of trust model for authentication services	
	7.3	Requirements of OBF Identifiers and Key Management	
	7.4	Requirements for the RPA Interface	
	7.5	Requirements for the RPB Interface	
	7.6	Requirements for the RPO Interface	11
	7.7	Requirements for the RPR Interface	
8	Pre-re	equisites for Devices, Application and Resource Servers	11
	8.1	Device Pre-requisites	11
	8.2	Application Server Pre-requisites	11
	8.3	Resource Server Pre-requisites	
9	OBF	Elements	11
	9.1 O	BF Nodes	11
	9.1.1	OBF Client	12
	9.1.2	OBF Resource Server	12
	9.1.3	OBF Authentication Server	12
	9.2 O	BF Reference Points	12
	9.2.1	RPB	12
	9.2.2	RPO	12
	9.2.3	RPR	12
	9.2.4	RPA	12

- 4 -SG13-TD325/WP3

10 Capabilities of OBF	13
10.1 Overview of Capabilities of the OBF	13
10.2 Functions	13
10.2.1 The Authentication Function	13
10.2.2 OBF Client Function:	13
10.2.3 Connected Device Function:	13
10.2.4 OBF Authorisation Function:	13
10.3 Operations and Mechanisms	14
10.3.1 Authentication Workflow	14
10.3.2 Key Management during bootstrap Flow	14
10.3.3 Changing of Authentication Provider Flow (Asymmetric keys)	15
10.3.4 Changing of Authentication Provider Flow (Symmetric keys)	16
Annex A <annex title=""></annex>	18
Appendix I Real-world explanation of the use case example	19
Bibliography	23

Draft new Recommendation ITU-T Y.OBF_trust

Open Bootstrap Framework enabling trustful devices, applications and services for distributed diverse ecosystems

1 Scope

This draft Recommendation specifies an Open Bootstrap Framework that allows the Registration, Authentication and Authorisation between Devices (including Constrained Devices), Connected Services, Service Providers and Applications.

The scope of this draft Recommendation includes

- A Concept that extends the use of embedded Secure Elements and Keys, originally intended for Operator Services, to be used for creating secure associations for Applications provided by Third Party Service Providers
- An Open Bootstrap Framework with definitions of Nodes and Reference Points
- A set of functions, mechanisms and workflows for securitising the interactions between the stakeholders in the physical world and the services in the cyber space

2 References

The following ITU-T Recommendations and other references contain provisions which, through reference in this text, constitute provisions of this Recommendation. At the time of publication, the editions indicated were valid. All Recommendations and other references are subject to revision; users of this Recommendation are therefore encouraged to investigate the possibility of applying the most recent edition of the Recommendations and other references listed below. A list of the currently valid ITU-T Recommendations is regularly published. The reference to a document within this Recommendation does not give it, as a stand-alone document, the status of a Recommendation.

[ITU-T X.1113]	Recommendation ITU-T X.1113 (2007), Guideline on user authentication	ļ
	mechanisms for home network services	

- [ITU-T X.1158] Recommendation ITU-T X.1158 (2014), Multi-factor authentication mechanisms using a mobile device
- [ITU-T Y.2724] Recommendation ITU-T Y.2724 (2013), Framework for supporting OAuth and OpenID in next generation networks
- [ITU-T Y.3052] Recommendation ITU-T Y.3052 (2017), Overview of trust provisioning for information and communication technology infrastructures and services

3 Definitions

3.1 Terms defined elsewhere

This Recommendation uses the following terms defined elsewhere:

3.1.1. Authentication servers [ITU-T X.1113 (11/2007)]: Authentication servers refer to servers that provide authentication services to users or other systems. Authentication is generally used

as the basis for authorization (determining whether a privilege will be granted to a particular user or process), privacy (preventing the disclosure of information to non-participants), and non-repudiation (not being able to deny having done something that was authorized to be done based on the authentication).

- **3.1.2. Resource server** [ITU-T Y.2724 (11/2013)]: The server hosting the protected resources, capable of accepting and responding to protected resource requests using access tokens.
- **3.1.3. Secure element** [ITU-T X.1158 (11/2014)]: A dedicated microprocessor system that contains an operating system, memory, application environment and security protocols intended to be used to store sensitive data and execute sensitive applications.
 - NOTE A secure element may reside in a universal subscriber identity module (USIM), a dedicated chip in a phone's motherboard, an external plug in a memory card or as an integrated circuit card.
- **3.1.4. Session key** [ITU-T X.1113 (11/2007)]: The session key is a temporary key used to encrypt data for the current session only. The use of session keys keeps the secret keys even more secret because they are not used directly to encrypt the data. Secret keys are used to derive the session keys using various methods that combine random numbers from either the client or server or both.
- **3.1.5. Trust** [ITU-T Y.3052]: Trust is the measurable belief and/or confidence which represents accumulated value from history and the expecting value for future.

Note – Trust is quantitatively and/or qualitatively calculated and measured, which is used to evaluate values of entities, value-chains among multiple stakeholders, and human behaviours including decision making.

3.2 Terms defined in this Recommendation

This Recommendation defines the following terms:

- **3.2.1. Bootstrapping**: Refers to a process performed in a secure context prior to the deployment of the connected device to establish a security association between the connected device that may have been initialized with credentials, enabling a connected device to communicate securely with other connected device after their deployment.
- **3.2.2.** Connected Device: A device that has an embedded secure element in itself or its Connectivity Element.
- **3.2.3.** Constrained Device: A device with limited processing and compute and/ or storage capabilities due to limited battery life and also having limitations to cryptographic capabilities.
- **3.2.4. IDP:** Identity Provider, a service that can be used to allow multiple applications to use the service for authentication using a single Identity. (Single Sign-On)
- **3.2.5. M2M service provider:** Entity (e.g., a company) that provides M2M Services to an M2M Application Service Provider or to the User.
- **3.2.6. Machine KYC:** The Process of establishing a relationship between a machine and its custodian, usually accomplished by either, the use of third-party verification or digital identity verification
- **3.2.7. OBF:** is a trust framework for extending the security capabilities of any network technology to benefit third party devices and applications.

- **3.2.8. Operator Services:** Services provided to the user of a Connected Device, that are offered by and hosted in the network of the Network Service Provider e.g. MNO
- **3.2.9. Resource Server:** A Server that holds / hosts the protected user resources
- **3.2.10. RPR:** Reference point where the Authentication Server can get the resource rights for a certain device
- **3.2.11. RPO:** Reference point used by the Application Server to fetch key material from the Authentication Server. It is also used to fetch application-specific user security settings from the Authentication Server if requested
- **3.2.12. RPB:** The reference point is between the Secure Element and the Authentication Server. The Reference point provides mutual authentication between the Secure Element and Authentication Server. It allows the Secure Element to bootstrap the session keys
- **3.2.13. RPA:** The reference point carries the application protocol, which is secured using the keys material agreed between Secure Element and Authentication Server
- **3.2.14. Secure Element:** A tamper-proof component, within or outside the device or the connectivity element serving the device, that has the capability to store data of the keys required for the security function and run at least one authentication algorithm.
- **3.2.15. Third Party**: An entity other than the network provider, which consumes network capabilities of a network for providing applications and/or services to the end users.
- **3.2.16. Trust framework:** A system where a set of verifiable commitments are made by each of the various parties in a transaction to their counter parties, and these commitments necessarily include: (a) controls to help ensure commitments are met and (b) remedies for failure to meet such commitments.

4 Abbreviations and acronyms

This Recommendation uses the following abbreviations and acronyms:

BSF Bootstrapping Server Function

eUICC Embedded UICC

EID eUICC-ID

HLR Home Location Register

ICT Information and Communication Technology

IoT Internet of Things

KYC Know Your Customer

M2M Machine to Machine

M2M SP M2M Service Provider

MNO Mobile Network Operator

NAF Network Application Function

OBF Open Bootstrap Framework

SE Secure Element

SIM Subscriber Identification Module

SLF	Subscriber Locator Function
TEE	Trusted Execution Environment
TLS	Transport Layer Security
TSP	Telecom Service Provider, see also MNO
UICC	Universal Integrated Circuit Card

5 Conventions

None

6 Introduction and Overview of the Open Bootstrap Framework

The OBF uses a unique identity in a tamper resilient hardware that can act as a root of trust, providing the required identity for authentication of remote and dispersed devices, applications and actors in an ICT enabled business value chain. By adding the required Key Management, Authentication and Authorization functions, a bootstrapping framework is defined that makes it possible for any application and service provider to provide a higher degree of security to the User and Services.

A reference model for such an Open Bootstrap Framework (OBF) is defined below.

6.1 OBF Reference Architecture

The elements of the proposed OBF reference model are shown in the diagram below.

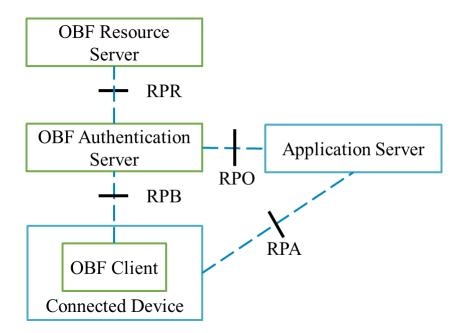


Figure 1: OBF Reference Architecture

The elements of the reference architecture consist of three nodes and four reference points. The Connected Device and the Application are the beneficiaries of the OBF, but not a part of the OBF. The software elements, namely, the OBF Client, OBF Authentication Server and the OBF

Authorisation Server are the nodes of the reference model. The nodes interact with each other using four reference points, namely, RPO, RPR, RPA and RPB.

When the elements of the reference architecture work together with the beneficiary Connected Devices and Applications as per the mechanisms and workflows defined for the OBF, they create a trust framework which is described below.

6.2 OBF Trust Framework

The OBF trust framework is a set of relationships and interactions between actors in the Physical and Cyber domain, who use the elements of the OBF, and a set of defined mechanisms and workflows, to achieve the objective of enhanced trust and security.

The concept of the trust framework created by the OBF is shown in Figure 2. The framework shows two domains, namely, the Operator Domain, the Third Party Service Provider Domain. The trust framework has two operating spaces – the Physical and the Cyber space. The Actors in the OBF trust framework are the Network Service Providers such as the MNOs and M2M SPs; Applications and Services Providers that provision ICT-enabled Services and the User community that buys and uses the ICT-enabled Services.

By following the OBF recommendations, the actors in the Physical space are able to derive a trustful relationship between themselves, the Connected Devices and the ICT-Enabled Applications.

The Figure 2 shows the interactions between the elements of the OBF, and the Actors in the Physical and the Cyber Space. The trust framework enables identification, authentication and authorization for the use of Connected Devices and Applications, using mechanisms and workflows which are more fully described in the sections below.

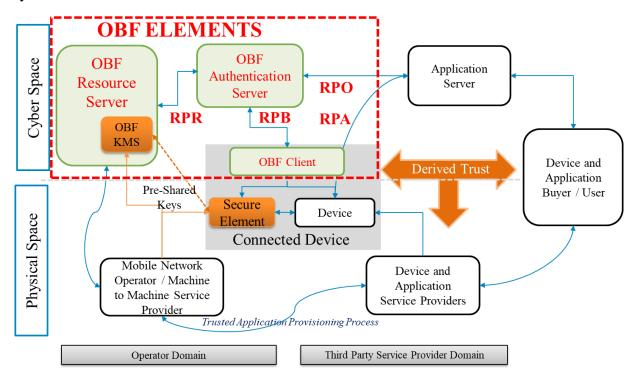


Figure 2: Trust Framework using OBF Reference Model

It is not in the scope of this document to specify the processes such as Trusted Application Provisioning as these are controlled by policies and governance mechanisms on the related market, actors and ecosystems.

7 Requirements

The OBF may be deployed by a Mobile Network Operator (MNO) or an M2M Service Provider (M2MSP). The requirements for the Open Bootstrap Framework are identified in clauses 7.1 till 7.7 below:

7.1 Requirements of usability by various actors

- Open accessibility of the OBF for use by any Connected Device and Applications offered by any of MNO, M2MSP or Third Party Service Providers.
- The OBF ensures that the end user or buyer can freely choose services from any MNO, M2MSP or Third Party Application Service Providers without affecting the Authentication Services offered by the OBF.
- To ensure compatibility with various Networking Technologies, the OBF is required to identify the Network Technology, and provide the Authentication Services using the global identities, key material and crypto algorithm as per the underlying Network Technology layer.

7.2 Requirements of trust model for authentication services

- It is required to provide a trust model which represents the Physical, Cyber and Trust domains and the involved resources and stakeholders including their relationships.
- The Applications permitted to be accessed by Connected Devices is required to be provisioned on the Resource Server.

7.3 Requirements of OBF Identifiers and Key Management

- Presence of a Secure Element in the Connected Device or its Connectivity Element.
- The OBF offers Authentication Services using the global identities as per the underlying Network Technology layer without any change.
- The use of Pre-Shared Keys or Public Key Infrastructure, as part of the Network Technology layer authentication service, is a pre-requisite for the proper functioning of the OBF.
- Commonly agreed set of Security Algorithms is required to simultaneously co-exist on the Secure Element and the OBF Key Management System.

7.4 Requirements for the RPA Interface

- Support of the HTTP Digest protocol [b-RFC7616] for the connected device.
- Ability of the device to communicate with the Secure Element.
- The application running on the device should be able to signal to the Secure Element that it requires to use the bootstrap framework.
- The capability of the Secure Element to create new session keys to be used by the application over reference point RPA.

7.5 Requirements for the RPB Interface

- Identification of the Secure Element, and the device the Secure Element is attached to by the Authentication server.
- Mutual authentication between the Authentication Server and Secure Element.
- Establishment of Session Keys between the Authentication Server and Secure Element.

7.6 Requirements for the RPO Interface

- Secure communication between the Application Server and the users Authentication Server.
- Ability of the Application Server to acquire a shared key material established between the Secure Element and the Authentication Server established during bootstrapping.

7.7 Requirements for the RPR Interface

- The Resource Server is required to provide the Authentication Server with relevant data to be shared with an Application Server.

8 Pre-requisites for Devices, Application and Resource Servers

8.1 Device Pre-requisites

The following constraints are to be fulfilled by the Devices that make use of the OBF

- Presence of a Secure Element in the Connected Device or its Connectivity Element.
- Support for interface between the device and the Secure Element as per the specifications of the underlying Network Technology.
- Support for one of the protocols such as HTTP, MQTT, Web Sockets or COAP.

8.2 Application Server Pre-requisites

The following constraints are to be fulfilled by the Application Servers that make use of the OBF

- Support for all or the minimum set of protocols such as HTTP, MQTT, Web Sockets or COAP, which are used by the Devices in the ecosystem.
- Ability to set local validity conditions of the shared key material according to the local policy.
- Ability to honour lifetime and local validity condition of the shared key material.

8.3 Resource Server Pre-requisites

- Ability to store the user details, including but not limited to which applications can be uses.

9 OBF Elements

9.1 OBF Nodes

The OBF specifies three Nodes, each of which is described below:

9.1.1 OBF Client

The OBF Client is an application resident in the Connected Device or the Connected Device Connectivity Element that provides the key material on the device side for the Bootstrapping Function.

9.1.2 OBF Resource Server

The OBF Resource Server is a network node that provides the key material on the Service Provider side for the required Bootstrapping Function. The OBF Resource server hosts the required Key Stores.

9.1.3 OBF Authentication Server

The OBF Authentication Server is a network node that mutually authenticates the OBF Client towards the OBF Resource Server, generating in the process, a set of algorithms and keys that are then used for the security of the transactions between the Connected Device and the Application Server that is hosting the Connected Services.

9.2 OBF Reference Points

The OBF specifies four Reference Points, each of which is described below:

9.2.1 RPB

The Reference Point is between the OBF Client hosted in the Secure Element and the OBF Authentication Server. The Reference point provides mutual authentication between the OBF Client in the Secure Element and OBF Authentication Server. It allows the OBF Client in the Secure Element to bootstrap the Connected Device and the Connected Service using session keys. The recommended protocol to be used over RPB is HTTP Digest protocol [b-RFC7616], the interface between the Connected Device and the Secure Element is as per the specifications of the underlying Network Technology.

9.2.2 RPO

The Reference Point between Authentication Server and Application Server. It is used by the Application Server to fetch key material from the Authentication Server. It is also used to fetch application-specific user security settings from the Authentication Server if requested. The recommended protocol to be used over RPO is RADIUS [b-RFC 2865] with the addition on TLS [b-RFC6614].

9.2.3 RPR

The Reference Point between OBF Authentication Server and OBF Resource Server. Here the OBF Authentication Server can get the resource rights for a certain Connected Device. The recommended protocol to be used over RPR is RADIUS [b-RFC 2865].

9.2.4 RPA

The Reference Point is between the Connected Device and the Application Server. It carries the application protocol, which is secured using the keys material agreed between OBF Client hosted in the Secure Element and the OBF Authentication Server. The communication protocol between the Connected Device and the Application Server is not in the scope of this recommendation.

10 Capabilities of OBF

10.1 Overview of Capabilities of the OBF

The capabilities of OBF are as follows:

- The OBF Key Management system is able to create and upload Keys to the OBF Resource Server and the OBF Client, where the underlying Network Technology requires the creation of keys by an external element
- The OBF Key Management system is able to ingest keys, where the underlying Network Technology creates the keys.
- Register the Resource Servers and the Resource Server Providers (MNOs and M2M Service Providers)
- Register the Application Servers and the Application Service Providers
- Initiate the bootstrapping process to create a repository of trusted Connected Devices
- Provision Application Service provider applications towards Connected Devices
- Transfer Connected Devices between Authentication Service Providers such as MNOs, and M2M SPs
- Support Functions and Flows as specified below

10.2 Functions

Authentication Functions implemented in the Secure Element, Device and the Servers which are involved in the Authentication process are as proposed below:

10.2.1 The Authentication Function

This function is hosted in the network of the MNO/M2MSP under the control of the issuer of the Secure Element. The Authentication Server, Resource Server, and Secure Element participate in Authentication procedure in which a shared secret is established between the Authentication Server and the OBF Client hosted in the Secure Element by running the bootstrapping procedure over the reference point RPB.

10.2.2 OBF Client Function:

A function of the OBF Client hosted in the Secure Element that executes the bootstrapping procedure with Authentication Server and provides the Connected Device with security association to run bootstrapping usage procedure.

10.2.3 Connected Device Function:

An Application calls this function over the reference point RPA when an application server requires a bootstrapped security association.

10.2.4 OBF Authorisation Function:

(TBD)

10.3 Operations and Mechanisms

The following Operational Workflows are defined for the OBF

10.3.1 Authentication Workflow

The Authentication Workflow is meant for a User that would like to use a Service or an Application that can benefit from the OBF Authentication.

When a User requires to access an application from the Connected Device, or the Application requires to exchange data with the Application Server, the application signals to the OBF Client the requirement to use the bootstrap framework for authentication. This will initiate step 1 of the bootstrapping, if it has not been executed previously. The bootstrapping itself can be done either using pre-shared keys, or by using asymmetric keys. The resource server will validate (in step 2) if the User has the right to use the authentication for the given application. To end the bootstrapping stage, the Authentication Server and OBF Client agree on a session key to be used. In step 3 the User request towards the Application server is executed and the application will run the challenge it deems fit (not in the scope of this recommendation) to identify the User. If the User responds positively in step 4, the Application Server will issue a challenge to the Authentication Server (step 5), and if this step is completed successfully the Authentication Server will provide the session key material that was previously agreed on between the OBF Client and Authentication Server. In step 6 typically the session key is used to set up a TLS secure connection for any data exchange between the Connected Device application and the Application Server.

The Workflow is described in the diagram below:

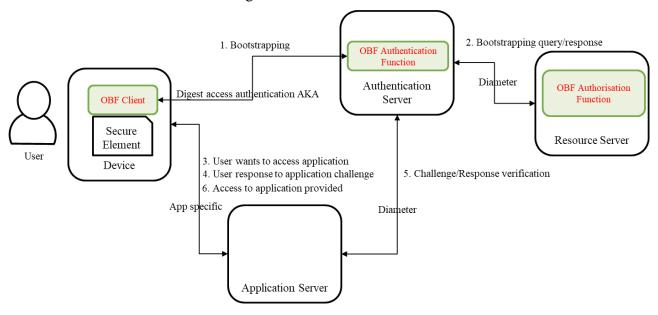


Figure 3: Authentication Flow

10.3.2 Key Management during bootstrap Flow

The Key Management mechanism for Authentication is specified in this workflow.

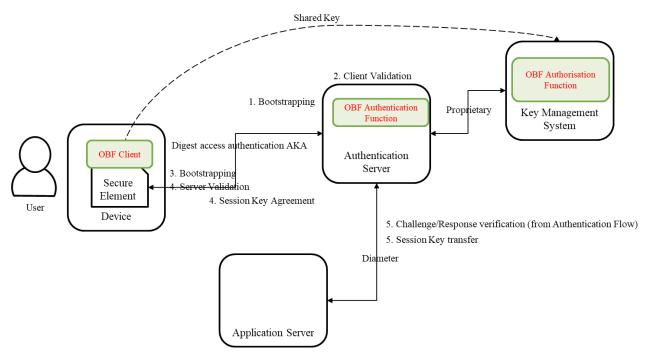


Figure 4: Key management during bootstrap

Only the shared key that exist on both the Secure Element, and in the Key Management System of the Authentication server is to be used to authenticate the OBF Client with the Authentication Server. Session Keys are used for any communication between the device and an Application Server. The figure above shows how these Session Keys are managed. When bootstrapping (step 1) the Authentication Server will validate the client (step 2) and then challenge the OBF Client to validate the Authentication Server (step 3,4). When the mutual authentication has completed the OBF Client and Authentication agrees on a session key (how the session key is generated is not in scope of this recommendation). When the User tries to access the Application Server and it verifies the user (step 5) the authentication server will exchange the session key with the Application Server so that it can establish a secure connection with the application on the device in control by the User.

10.3.3 Changing of Authentication Provider Flow (Asymmetric keys)

A User may change the Connectivity Provider, but still may want to continue the use of Services which are supported by the OBF Authentication. The Authentication Provider may be changed as per the mechanism defined below:

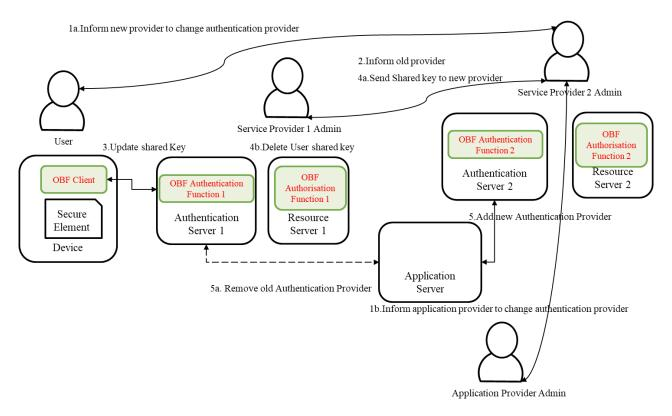


Figure 5: Authentication Provider Switch (Asymmetric keys)

10.3.4 Changing of Authentication Provider Flow (Symmetric keys)

(TBD)

Annex A

<Annex Title>

(This annex forms an integral part of this Recommendation.)

<Body of annex A>

Appendix I

Real-world explanation of the use case example

(This appendix does not form an integral part of this Recommendation.)

This appendix provides real-world explanation of the use case examples of OBF. In this use case, the background, the device functions and the sample data flow has been described.

I.1 Background and Diversified multi-stakeholder eco system

The Ecosystem comprises of the following Actors

- a. MNO or M2MSP: Supplier of the SIM and Secure Element
- b. Device Manufacturer manufacturer of the Device with the embedded SIM / Secure Element
- c. Vehicle Manufacturer manufactures of the vehicle with the embedded device, SIM and Secure Element
- d. Buyer the entity or person that pays for the Vehicle
- e. Application Provider the entity that provides the Application for registration, tracking and transfer of the vehicle
- f. Certifying Agency the entity that Certifies the Device and the Application
- g. Trust Centre the Agency responsible for the registration and enforcement of Vehicle rules, typically a State actor

I.1.1 Background

The use case is a real-world use case in India "see clause I.1.2". Indian automotive standard body has laid down a Standard (Automotive Indian Standard AIS140) for the registration and tracking of public service vehicles, including the communication between Vehicle Tracking Device (VTS) and a Vehicle Tracking and Alarms Management Server (VTAMS)

As per this standard, the VTS device sends various data packets to the VTAMS server like Position-Velocity-Time Data, Panic Alarm, Safety Alerts, Health Data, Diagnostics etc. VTAM Server controls the devices by sending various commands to VTS device; like get device diagnosis, configuration command, Panic Alarm Acknowledgement, Panic Alarm Closure etc. Communication from device to server and server to device is taking place over SMS and TCP/IP channel.

Given the mission critical nature of the service, the VTAMS server is having mechanisms to establish the Integrity, Identity, Authenticity and Trust to ensure the secure and trustful implementation of public safety for the citizens.

I.1.2 Diversified multi-stakeholder eco system

In continuation of background, it is also important to describe the diversified eco system which will enable the AIS140 standard in India.

- 1. There are more than 40 VTS device manufacturer who are supplying the VTS devices for Public Transport Vehicles
- 2. Few device manufacturers are designing and manufacturing the devices from ground up and few are assembling the devices and controlling the firmware only. May devices are constrained devices and are designed for specific purpose only.

- 3. There are 4 major MNOs (Mobile Network Operators) providing the communication channel.
- 4. There are multiple M2M Service Providers, providing the end to end services
- 5. There are multiple SIM Manufacturer, supplying the SIM Cards to M2M SP or OEM Directly
- 6. There are more than 30 States that will implement their own Application Servers at the State Data Centres
- 7. There are dozens of Application Service Providers who will license the Tracking and Alarms Management Systems to individual States

I.2 Use case

This use case is for Remote Manageable basic vehicle tracking devices (without crypto functionality) with embedded SIM (Secure Element). In this use case, device is sending health, diagnosis and other data to national backend system (Application Server). Device is also receiving configuration change command (like application server IP change) from National Backend System (Application Server).

When device is sending data to National Backend System (Application Server), then:

- 1. Application server is able to identify the device correctly
- 2. Application server is able to check the data integrity which means no one in between have changed the data
- 3. Application server is be able to identify replay attack from a malicious entity
- 4. No one in between device and application server should be able to read the data being sent by device

Similarly, when National Backend System (Application Server) is sending command, like application server address change, to device:

- 1. Device is able to identify that this request is coming from authorized application server
- 2. Device is able to check the data integrity which means no one in between have changed the
- 3. Device is able to identify replay attack from a malicious entity
- 4. No one in between application server and device should be able to read the data being sent

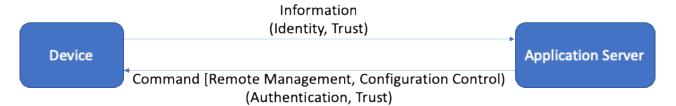


Figure I.1: Device-Application Server Communication

I.2.1 Important consideration for security

Following are important consideration for security implementation:

- 1. The tamper proof identity of the SIM / Secure Element (IccID / EID) is used as the primary identifier for the connected device
- 2. Appropriate mechanisms are followed for the generation and sharing of Security key between the SIM / Secure Element and the Authentication Server
- 3. The NAF and the OBF interact securely following the standards prescribed by 3GPP GAA.

I.2.2 Functions required

Following functions are required on device, secure element and application server to meet the mentioned security requirement "see clause I.2.1":

I.2.2.1 Device Functions

I.2.2.1.1 Validate Checksum Function

This function is used by device to validate the checksum of the incoming data. This will ensure the **Data Integrity**. If checksum is not matched, then device will not process the data further and ignore it.

I.2.2.1.2 Decrypt Encrypted Server Data Function

When Device receives data from an application server (like configuration change command), it will first establish the data integrity. Once the data integrity is established, the M2M device will send the data to Secure Element for decryption.

The purpose of the function is to authenticate the Application Server to the Device and protect the communication from man in the middle / replay attacks.

I.2.2.1.3 Encrypted Device Data Function

This function is used by Device when device is sending any data (like Health Packet or Diagnosis Data or PVT [Position, Velocity, Time] data) to an Application Server.

I.2.2.2 Secure Element Functions

I.2.2.2.1 Decrypt Data Function

This function is called by device and responded by the Secure Element with the result that the Secure Element decrypts the Server Encrypted Data by the use of a key from a specified key index.

I.2.2.2.2 Encrypt Device Data Function

This function is called by device and responded by the Secure Element with the result that the Secure Element encrypts the Device Data by the use of a key from a specified key index.

I.2.2.3 Application Server Functions

I.2.2.3.1 Key Import Function

This function is used by Application Server to import encryption/decryption keys for the SE (Secure Element) from a trusted source. Establishing trusted source is out of scope of this explanation.

I.2.2.3.2 Decrypt Device Data Function

This is function is used by Application Server to request the decryption of incoming data from the device. Application server establishes 'Identity' and 'Authenticity' of the incoming Device Data request using this function.

I.2.2.3.3 Encrypt Server Data Function

This is function is used by Application Server to request the encryption of data intended to be sent to a device (e.g. a command, like configuration change). When called, this function adds TRUST data which is used by device to establish mutual authentication with the server.

I.2.3 Application Server to Device flow (Sample)

Following is a sample data flow for 'Command (Remote Management, Configuration Control)' sent from Application Server to Device.

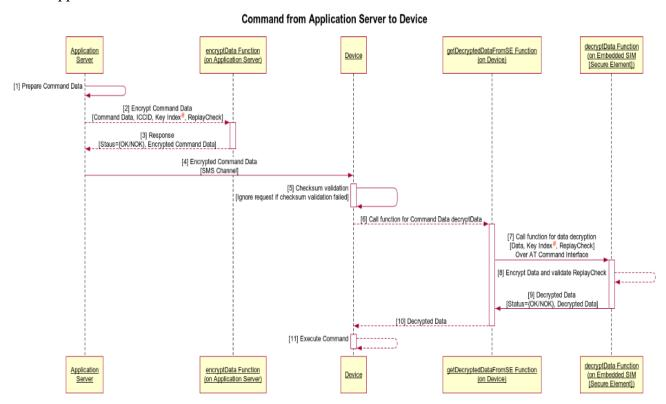


Figure I.2: Application Server to Device Communication Flow

NOTE 1-# In future, one-time session key, shared using public/private key and crypto challenge could be used instead of fixed keys

Bibliography

[b-RFC 2865]	IETF, Request for Comments: 2865 (June 2000), Remote Authentication Dial In User Service (RADIUS)
[b-RFC6614]	IETF, Request for Comments: 6614 (May 2012), Transport Layer Security (TLS) Encryption for RADIUS
[b-RFC7616]	IETF, Request for Comments: 7616 (September 2015), HTTP Digest Access Authentication.

Annex A

A.1 Justification for proposed draft new Recommendation Y.OBF_trust

Question:	16/13	Proposed new ITU-T Recommendation	Geneva, Switzerland 14–25 October, 2019	
Reference and title:	ITU-T Y.OBF_trust "Open Bootstrap Framework enabling trustful devices, applications and services for distributed diverse ecosystems"			
Base text:	C-0789		Timing:	2020-07
Editor(s):	Abhay Shanker Verma, <u>as.verma@gov.in</u> Ranjana Sivaram, <u>ranjana.sivaram@gov.in</u> Sharad Arora, <u>sharad.arora@sensorise.net</u>		Approval process:	AAP

Scope (defines the intent or object of the Recommendation and the aspects covered, thereby indicating the limits of its applicability):

This draft Recommendation specifies an Open Bootstrap Framework that allows the Registration, Authentication and Authorisation between Devices (including Constrained Devices), Connected Services, Service Providers and Applications.

The scope of this draft Recommendation includes

- A Concept that extends the use of embedded Secure Elements and Keys, originally intended for Operator Services, to be used for creating secure associations for Applications provided by Third Party Service Providers
- An Open Bootstrap Framework with definitions of Nodes and Reference Points
- A set of functions, mechanisms and workflows for securitising the interactions between the stakeholders in the physical world and the services in the cyber space

Summary (provides a brief overview of the purpose and contents of the Recommendation, thus permitting readers to judge its usefulness for their work):

Draft Recommendation ITU-T Y.OBF_trust describes an Open Bootstrap Framework (OBF), which includes an OBF Client, an OBF Authentication Server, an OBF Resource Server and four Reference Points. It unfolds a bootstrapping architecture and a description of the OBF elements, reference points, mechanisms and workflows for the mutual authentication between Connected Devices, Applications and Service Providers.

The objective of the OBF is to provide security bootstrapping to devices for the purpose of extending trustful services to any Application/ Service Provider by re-using the Secure Element and trustful networking capabilities of the network technology layer.

The Recommendation is relevant to Network Operators, M2M Service Providers and Applications/ Services Providers for deployment of secure services in the emerging 5G/ Smart Cities/ IoT Application/ Services domain.

Relations to ITU-T Recommendations or to other standards (approved or under development):

ITU-T X.1113, ITU-T X.1158, ITU-T Y.2724, ITU-T Y.3052

Liaisons with other study groups or with other standards bodies:

ITU-T SG 17, ITU-T SG 20

Supporting members that are committing to contributing actively to the work item:

India
