## SG13-TD416/WP3 **STUDY GROUP 13**

**Original: English** 

**Question(s):** Virtual, 20-31 July 2020 16/13

TD

Source: **Editors** 

Draft Recommendation ITU-T Y.OBF Trust: "Open Bootstrap Framework Title:

enabling trusted devices, applications and services for distributed diverse

ecosystem" (output of e-meeting, 27 April 2020)

Information **Purpose:** 

Tel: +91 9999554900 **Contact:** Abhay Shanker Verma

> **TEC** E-mail: as.verma@gov.in

India

Tel: +91 9868136990 **Contact:** Ranjana Sivaram

E-mail: ranjana.sivaram@gov.in TEC

India

Tel: +91 9212109999 **Contact:** Sharad Arora

> Sensorise Digital Services Pvt Ltd E-mail: sharad.arora@sensorise.net

India

**Keywords:** Bootstrapping; IoT; IoT Service Provider; OBF; OBF Proxy; OBF\_Token; Open

Bootstrap Framework; Trust Framework

This document contains the updated Recommendation ITU-T Y.OBF Trust "Open **Abstract:** 

> Bootstrap Framework enabling trusted devices, applications and services for distributed diverse ecosystems" based on the discussion at interim e-meeting of

O16/13 based on the contribution C104.

This document is the revised baseline text of (TD409) Recommendation ITU-T Y.OBF Trust: "Open Bootstrap Framework enabling trusted devices, applications and services for distributed diverse ecosystems". This document is based on the following contribution.

No.	Source	Contribution title and proposals	Agreements
C104	India	Draft Recommendation ITU-T Y.OBF_Trust: "Open Bootstrap Framework enabling trusted devices, applications and services for distributed diverse ecosystems"	
		Proposals: This document proposes to update the draft Recommendation ITU-T Y.OBF_Trust in accordance with the changes carried out in track mode.	

## Draft new Recommendation ITU-T Y.OBF\_Trust

# Open Bootstrap Framework enabling trusted devices, applications and services for distributed diverse ecosystems

## **Summary**

This Recommendation provides an Open Bootstrap Framework (OBF) for secure provisioning of trusted services by Application Services Providers that have no existing trust relationship with the Users. The OBF provides a trust model with a supporting reference architecture and deployment that includes an OBF Client, an OBF Authentication Server, an OBF Resource Server and four Reference Points. The recommendation includes mechanisms and workflows for the provisioning of security tokens, mutual authentication between Connected Devices, Applications and Service Providers and also the mechanism for Users to change the Service Providers.

This Recommendation describes the concept, trust model and the functional architecture of the OBF. It identifies the requirements, capabilities and functions to support the OBF. In addition, it specifies the mechanisms and workflows for the deployment of the OBF.

This Recommendation is relevant to Network Service Providers, IoT Service Providers and Applications/ Services Providers for deployment of trusted services in the emerging 5G / Smart Cities / IoT Application / Services domain.

## **Keywords**

Bootstrapping; IoT; IoT Service Provider; OBF, OBF Proxy; OBF\_Token; Open Bootstrap Framework; Trust Framework

## - 3 -SG13-TD416/WP3

## **Contents**

		Page
Scop	pe	5
Refe	erences	5
Defi	nitions	6
3.1	Terms defined elsewhere	6
3.2	Terms defined in this Recommendation	7
Abb	reviations and acronyms	8
Con	ventions	9
Ove	rview of the Open Bootstrap Framework	9
6.1	OBF Reference Model	11
6.2	OBF Reference Architecture	Error!
6.3	Trust Framework	11
OBF	F Elements	13
7.1	OBF Nodes	13
7.1.1	1 OBF Client	13
7.1.2	OBF Resource Server	13
7.1.3	3 OBF Authentication Server	13
7.2	OBF Reference Points	13
7.2.1	1 RPAA	13
7.2.2	2 RPAR	13
7.2.3	3 RPCA	13
7.2.4	4 RPDS	14
7.3	OBF_Token	14
	uirementskmark not defined.	Error!
8.1	Requirements of OBF Nodes	Error!
8.1.1	Common requirements for all OBF Nodes <b>Bookmark not defined.</b>	Error!
8.1.2	Requirements of individual OBF Nodes <b>Bookmark not defined.</b>	Error!
A. R	Requirements for the OBF Client	Error!
B. R	Requirements for the OBF Resource Server	Error!

## - 4 -SG13-TD416/WP3

	C. Req	uirements for the OBF Authentication ServerErro  Bookmark not defined.	r!
	8.2	Requirements for the Reference Points Erro Bookmark not defined.	r!
	8.2.1	Requirements for the RPAA Erro  Bookmark not defined.	r!
	8.2.2	Requirements for the RPAR Erro Bookmark not defined.	r!
	8.2.3	Requirements for the RPCA Erro Bookmark not defined.	r!
	8.2.4	Requirements for the RPDS Erro Bookmark not defined.	r!
	8.3	Requirements for the OBF_Token Erro Bookmark not defined.	r!
9		uisites for the Devices and Application Servers Erronark not defined.	r!
	9.1	Pre-requisites for the Devices Erro Bookmark not defined.	r!
	9.2	Pre-requisites for the Application Servers Erro Bookmark not defined.	r!
10	Capabi	lities of the OBF Nodes	
	10.1	Common capabilities for all OBF Nodes15	
	10.2	Capabilities of individual OBF Nodes15	
	10.2.1	OBF Client	
	10.2.2	OBF Resource Server	
	10.2.3	OBF Authentication Server16	
11	OBF F	unctions	
	11.1	Authentication Function Erro Bookmark not defined.	r!
	11.2	Bootstrapping Function Erro Bookmark not defined.	r!
	11.3	Client Validation Function Erro Bookmark not defined.	r!
	11.4	Key Management Function Erro Bookmark not defined.	r!
	11.5	OBF Client Function Erro Bookmark not defined.	r!
	11.5.1	Connected Device Function Erro  Bookmark not defined.	r!
	11.5.2	OBF Authorisation Function Erro Bookmark not defined.	r!

## - 5 -SG13-TD416/WP3

	11.6	Other Sub-Functionalities	Error!
12	Opera	tions and Mechanisms	18
	12.1	Authentication Workflow	18
	12.2	Key Management during bootstrap Flow	20
	12.3	Changing of Authentication Provider Flow (Asymmetric keys)	22
	12.4	Changing of Authentication Provider Flow (Symmetric keys)	23
Appe	endix I		25
Expl	anation o	of the use case example	25
Bibli	ography		29

## Draft new Recommendation ITU-T Y.OBF\_Trust

# Open Bootstrap Framework enabling trusted devices, applications and services for distributed diverse ecosystems

## 1 Scope

This Recommendation specifies an Open Bootstrap Framework that facilitates the Authentication and Authorisation of Connected Devices, Connected Services, Service Providers and Applications.

The scope of this Recommendation includes

- overview of the OBF
- trust model of the OBF
- functional architecture for the OBF
- requirements and capabilities to support the OBF
- mechanisms and workflows for OBF deployment

This Recommendation demonstrates how existing secure elements and bootstrapping mechanisms deployed by Network Service Providers can be used to provision trusted services by Application Service Providers to untrusted Users and Connected Devices.

This Recommendation also includes Industry use cases in Appendix I for exemplifying the deployment of the OBF.

#### 2 References

The following ITU-T Recommendations and other references contain provisions which, through reference in this text, constitute provisions of this Recommendation. At the time of publication, the editions indicated were valid. All Recommendations and other references are subject to revision; users of this Recommendation are therefore encouraged to investigate the possibility of applying the most recent edition of the Recommendations and other references listed below. A list of the currently valid ITU-T Recommendations is regularly published. The reference to a document within this Recommendation does not give it, as a stand-alone document, the status of a Recommendation.

[ITU-T X.1113]	Recommendation ITU-T X.1113 (2007), Guideline on user authentication mechanisms for home network services
[ITU-T X.1158]	Recommendation ITU-T X.1158 (2014), Multi-factor authentication mechanisms using a mobile device
[ITU-T X.1311]	$Recommendation\ ITU\text{-}T\ X.1311\ (2011),\ \textit{Information technology-Security framework for ubiquitous sensor networks}$
[ITU-R F.1399]	Recommendation ITU-R F.1399 (2001), Vocabulary of terms for wireless access
[ITU-T Y.2724]	Recommendation ITU-T Y.2724 (2013), Framework for supporting OAuth and OpenID in next generation networks

#### - 7 -SG13-TD416/WP3

[ITU-T Y.3052]	Recommendation ITU-T Y.3052 (2017), Overview of trust provisioning for information and communication technology infrastructures and services
[ITU-T Y.4000]	Recommendation ITU-T Y.4000/ Y.2060 (2012), Overview of the Internet of things; and
	[ITU-T Series Y Supplement 53 (12/2018] ITU-T Y.4000-series – Internet of Things use cases
[ITU-T Y.4413]	Recommendation ITU-T Y.4413/F.748.5 (2015), Requirements and reference architecture of the machine-to-machine service layer
[ITU-T Y.4451]	Recommendation ITU-T Y.4451 (2016), Framework of constrained device networking in the IoT environments
[ITU-T M.1400]	Recommendation ITU-T M.1400 (2015), Designations for interconnections among operators' networks
[ITU-T M.3208.1]	Recommendation ITU-T M.3208.1 (1997), TMN management services for dedicated and reconfigurable circuits network: Leased circuit services
[ITU-T M.3320]	Recommendation ITU-T M.3320 (1997), Management requirements framework for the TMN X-Interface

#### 3 Definitions

#### 3.1 Terms defined elsewhere

This Recommendation uses the following terms defined elsewhere:

- **3.1.1. Authentication servers** [ITU-T X.1113 (11/2007)]: Authentication servers refer to servers that provide authentication services to users or other systems. Authentication is generally used as the basis for authorization (determining whether a privilege will be granted to a particular user or process), privacy (preventing the disclosure of information to non-participants), and non-repudiation (not being able to deny having done something that was authorized to be done based on the authentication).
- **3.1.2.** Constrained Device [ITU-T Y.4451 (09/2016)]: A device that has constraints on characteristics such as limited processing capability, small memory capability, limited battery power, short range and low bit rate.
- **3.1.3. Internet of Things (IoT)** [ITU-T Y.4000/ Y.2060 (06/2012)]: A global infrastructure for the information society, enabling advanced services by interconnecting (physical and virtual) things based on existing and evolving interoperable information and communication technologies.
  - NOTE 1 Through the exploitation of identification, data capture, processing and communication capabilities, the IoT makes full use of things to offer services to all kinds of applications, whilst ensuring that security and privacy requirements are fulfilled.

- NOTE 2 From a broader perspective, the IoT can be perceived as a vision with technological and societal implications.
- **3.1.4. M2M Service Provider** [ITU-T Terms and Definitions]: Entity (e.g., a company) that provides M2M common services to a M2M application service provider or to the user. See [ITU-T Y.4413/F.748.5 (11/2015)] and [ITU-T Series Y Supplement 53 (12/2018)].
- **3.1.5. Network Operator** [ITU-T M.1400 (04/2015)]: An operator that manages a telecommunications network. A Network Operator may be a Service Provider and vice versa. A Network Operator may or may not provide particular telecommunications services. See clause 1.4.2.3 of [ITU-T M.3208.1 (10/97)], and clause 1.4.4 of [ITU-T M.3320 (04/97)]
- **3.1.6. Resource server** [ITU-T Y.2724 (11/2013)]: The server hosting the protected resources, capable of accepting and responding to protected resource requests using access tokens.
- **3.1.7. Secure element** [ITU-T X.1158 (11/2014)]: A dedicated microprocessor system that contains an operating system, memory, application environment and security protocols intended to be used to store sensitive data and execute sensitive applications.
  - NOTE A secure element may reside in a universal subscriber identity module (USIM), a dedicated chip in a phone's motherboard, an external plug in a memory card or as an integrated circuit card.
- **3.1.8. Session key** [ITU-T X.1113 (11/2007)]: The session key is a temporary key used to encrypt data for the current session only. The use of session keys keeps the secret keys even more secret because they are not used directly to encrypt the data. Secret keys are used to derive the session keys using various methods that combine random numbers from either the client or server or both.
- **3.1.9. Trust** [ITU-T Y.3052 (03/2017)]: Trust is the measurable belief and/or confidence which represents accumulated value from history and the expecting value for future.
  - Note Trust is quantitatively and/or qualitatively calculated and measured, which is used to evaluate values of entities, value-chains among multiple stakeholders, and human behaviours including decision making.
- **3.1.10. User** [ITU-R F.1399 (05/2001)]: Any entity external to the network which utilizes connections through the network for communication.

## 3.2 Terms defined in this Recommendation

This Recommendation defines the following terms:

- **3.2.1. Bootstrapping**: Refers to a process performed in a secure context prior to the deployment of the connected device to establish a security association between the connected devices and application/services that may have been initialized with credentials, enabling a connected device to communicate securely with application/services as well as other connected devices after their deployment. See clause 3.2.2 of [ITU-T X.1311 (02/2011)].
- **3.2.2. Connected Device**: A device that has an embedded secure element in itself or its Connectivity Element.
  - NOTE Though Connected Device may or may not be a Constrained Device; however, in this framework a Constrained Device may also be used as a Connected Device.
- **3.2.3. IoT Service Provider:** A Provider of IoT Devices, Communications, Applications and Services.
  - NOTE Similar to M2M Service Provider defined in clause 3.1.4.

- **3.2.4. Machine KYC:** The Process of establishing a relationship between a machine and its custodian, usually accomplished by the IoT Service Provider by the use of physical or digital verification processes that establish the linkage between the identity of the custodian and the identity of the device owned by the custodian.
- **3.2.5. OBF:** A trust framework for extending the security capabilities of a network technology layer to benefit Third-Party Connected Devices and Applications.
- **3.2.6. OBF\_Token:** A session key, independently generated in the Connected Device / User Equipment (UE) as well as in the Authentication Server, based on an agreed security schema between the Device and the Authentication Server for establishing a secure connection between the Connected Device and the Application.
- **3.2.7. Operator Services:** Services provided to the user of a Connected Device, that are offered by and hosted in the network of the Network Service Provider (NSP) e.g. MNO, TSP.
- **3.2.8. Resource Server:** A Server that holds / hosts the permissions/ restrictions applicable to protected user resources.
- **3.2.9. Third Party**: An entity other than the Network Service Provider or the IoT Service Provider, which consumes the security capabilities of a network for providing trust for applications and / or services offered to the end users.
- **3.2.10. Trust framework:** A system where a set of verifiable commitments are made by each of the various parties in a transaction to their counter parties, and these commitments necessarily include: (a) controls to help ensure commitments are met and (b) remedies for failure to meet such commitments.

## 4 Abbreviations and acronyms

This Recommendation uses the following abbreviations and acronyms:

AKA Authentication and Key Agreement

BSF Bootstrapping Server Function

COAP Constrained Object Authentication Protocol

eUICC Embedded UICC

EID eUICC-ID

HLR Home Location Register

HTTP Hyper Text Transfer Protocol

ICT Information and Communication Technology

IoT Internet of Things

IoT SP IoT Service Provider

KEK Key Encryption Key

KMS Key Management System

KYC Know Your Customer

M2M Machine to Machine

M2M SP M2M Service Provider

MNO Mobile Network Operator

#### - 10 -SG13-TD416/WP3

MQTT Message Queue Telemetry Transport

NAF Network Application Function

NSP Network Service Provider, see also clause 3.1.5 - Network Operator

OBF Open Bootstrap Framework

PSK Pre-shared Key

SE Secure Element

SIM Subscriber Identification Module

SLF Subscriber Locator Function

TEE Trusted Execution Environment

TLS Transport Layer Security

TSP Telecom Service Provider, see also MNO

UICC Universal Integrated Circuit Card

#### **5** Conventions

In this Recommendation, requirements are classified as follows:

- The keywords "**is required to**" or "**are required to**" indicate a requirement/ requirements, which must be strictly followed and from which no deviation is permitted if conformance to this document is to be claimed;
- The keywords "**is recommended**" indicate a requirement, which is recommended but which is not absolutely required. Thus, such requirements need not be present to claim conformance; and
- The keywords "**optionally**" or "**may**" indicate an optional requirement which is permissible, without implying any sense of being recommended. These terms are not intended to imply that the vendor's implementation must provide the option; it means the vendor may optionally provide the feature and still claim conformance with the specification.

## 6 Overview of the Open Bootstrap Framework

With advancement of communication technologies and embedded electronics, a large number of new applications is likely to connect millions of users with many service providers across geographical boundaries. These diverse and distributed users and service providers will need to borrow the required trust from existing trust relationships, as it may not be possible to develop individual one to one trust relationships between the users and the millions of new age service providers. For example, Play Store and App Store provide a trust model for the buyer of a mobile device, who is able to use applications from the Play Store or App Store as these become proxy in the relationship between the user and the application provider. This is an example of a trust model.

The OBF proposes a trust model in which an application provider, hitherto unknown to the user of a connect device, can provide its applications and services by using the secure element and the security capabilities of the underlying network technology layer. The OBF concept addresses the critical need for an inter-operable, network technology agnostic framework for bootstrapping, authentication and authorization of services on any connected device for any application or service provider.

The Users and their Connected Devices are authenticated based on the bootstrapping provided by the Network Service Provider that provide the network layer security and access control. Application Service Providers use the Network layer authentication with an added layer of Authorization such as to secure the use of specific Applications to specific Users / Connected Devices. Applications so offered to the Users are referred to as Trusted Services.

The OBF trust model is shown in the diagram below.

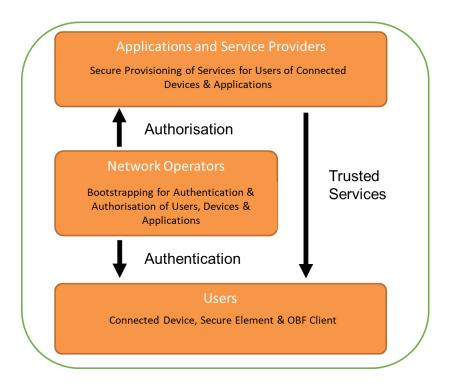


Figure 1: OBF trust model

[Editor's Note: Based on the Rapporteur's review following points need to be addressed for more clarity and improved readability in next contribution -

- 1. The overall concept of OBF to be described in more detail;
- 2. The OBF Architecture and Reference Model to be clearly explained;
- 3. Main idea of recommendation needs to be explained;
- 4. Individual items need further description;
- 5. Overall structure of the Recommendation needs improvement The subsequent sections to be reviewed and rearranged in the order of Requirements, Capabilities, Functional Aspects and detailed Operation.]

## 6.1 OBF Bootstrapping concept

The OBF uses a unique identity in a tamper resilient hardware that can act as a root of trust, providing the required identity for authentication of remote and dispersed devices, applications and actors in an ICT enabled business value chain. By adding the required Key Management, Authentication and

Authorization functions, a bootstrapping mechanism is defined that makes it possible for any application and service provider to provide a higher degree of security to the User and Services.

A functional architecture for such an Open Bootstrap Framework (OBF) is defined below.

#### **6.2 OBF Functional Architecture**

The elements of the OBF are shown in the functional architecture diagram below.

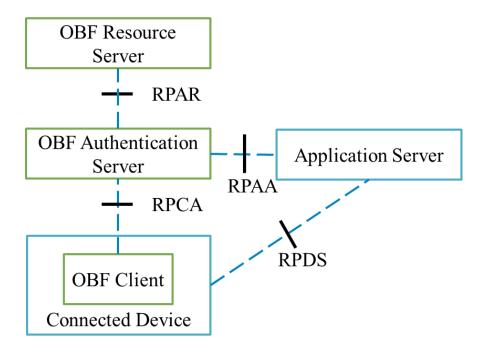


Figure 2: Functional Architecture showing the OBF Elements

The elements of the OBF consist of three nodes and four reference points. The Connected Device and the Application are the beneficiaries of the OBF, but not a part of the OBF. The software elements, namely, the OBF Client, OBF Authentication Server and the OBF Resource Server are the nodes of the reference model. The nodes interact with each other using four reference points, namely, RPAA, RPAR, RPCA and RPDS.

[Editor's Note: Sections 6.3 and below have to be further reviewed and revised]

#### **6.3** Trust Framework

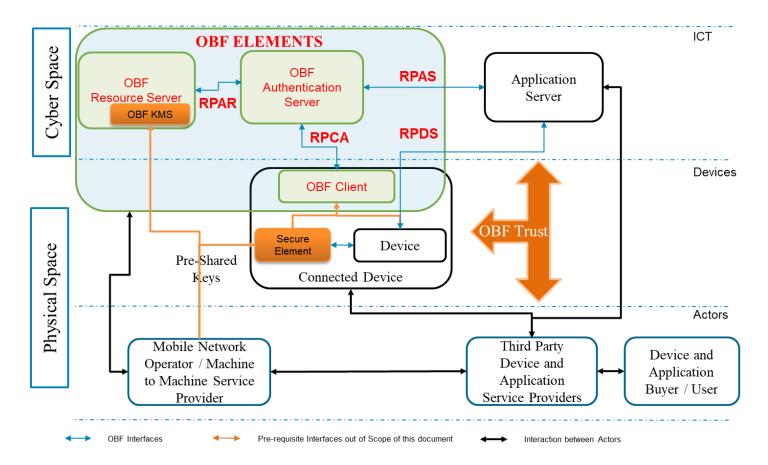
When the elements of the reference model work together with the beneficiary Connected Devices and Applications as per the mechanisms and workflows defined for the OBF, they create a trust framework.

The trust framework is a set of relationships and interactions between actors in the Physical and Cyber space, who use the elements of the OBF, and a set of defined mechanisms and workflows, to achieve the objective of enhanced trust and security.

The concept of the trust framework created by the OBF is shown in Figure 3. The framework shows two domains, namely, the Operator Domain, the Third-Party Service Provider Domain. The trust framework has two operating spaces – the Physical and the Cyber space. The Actors in the OBF trust framework are the Network Service Providers such as the MNOs and IoT SPs; Applications and Services Providers that provision ICT-enabled Services and the User community that buys and uses the ICT-enabled Devices, Applications and Services.

By following the OBF recommendations, the actors in the Physical space are able to derive a trustful relationship between themselves, the Connected Devices and the ICT-Enabled Applications by reusing the security enablement from underlying network technology layer.

The Figure 3 shows the interactions between the elements of the OBF, and the Actors in the Physical and the Cyber Space. The trust framework enables identification, authentication and authorization for the use of Connected Devices and Applications, using mechanisms and workflows which are more fully described in the sections below.



[Editor's Note: Based on the Rapporteur's review and inputs this diagram needs to be revised with detailed explanation for more clarity.]

## Figure 3: Trust Framework using OBF Reference Model

It is not in the scope of this document to specify the processes such as Trusted Application Provisioning as these are controlled by policies and governance mechanisms on the related market, actors and ecosystems.

#### **7 OBF Elements**

The OBF specifies three (3) Nodes, four (4) Reference Points and the OBF\_Token. Each of these elements is described in the section below.

#### 7.1 OBF Nodes

The OBF specifies three Nodes, each of which is described below:

#### **7.1.1 OBF** Client

The OBF Client is an application resident in the Connected Device or the Connected Device Connectivity Element that provides the bootstrapping application and the key material on the device side for the bootstrapping of the Connected Device using the Authentication Function. The OBF Client provides the features and functions required for the interaction with the Authentication Server and Application Server. The OBF Client is specified and provisioned by the IoT Service Provider or the Mobile Network Operator that is providing the OBF services.

#### 7.1.2 OBF Resource Server

The OBF Resource Server is a network node that provides the key material on the Service Provider side for the bootstrapping service provided by the Authentication Server. The OBF Resource server hosts the required Key Management Systems.

The OBF Resource Server is specified and provisioned by the IoT Service Provider or the Mobile Network Operator that is providing the OBF services.

#### 7.1.3 OBF Authentication Server

The OBF Authentication Server is a network node that mutually authenticates the OBF Client towards the OBF Resource Server, using a set of algorithms, in the process, to generate keys that are then used for the security of the transactions between the Connected Device and the Application Server that is hosting the Connected Services.

## 7.2 OBF Reference Points

The OBF specifies four Reference Points, each of which is described below:

#### 7.2.1 RPAA

The Reference Point between Authentication Server and Application Server. It is used by the Application Server to fetch key material from the Authentication Server. It is also used to fetch application-specific user security settings from the Authentication Server if requested. The recommended protocol to be used over RPAA is DIAMETER [b-RFC 6733] and [b-RFC 7155].

#### **7.2.2 RPAR**

The Reference Point between OBF Authentication Server and OBF Resource Server. Here the OBF Authentication Server can get the resource rights for a certain Connected Device. The recommended protocol to be used over RPAR is DIAMETER [b-RFC 6733] and [b-RFC 7155].

## 7.2.3 RPCA

The Reference Point is between the OBF Client hosted in the Secure Element and the OBF Authentication Server. The Reference point provides mutual authentication between the OBF Client in the Secure Element and OBF Authentication Server. It allows the OBF Client in the Secure Element to bootstrap the Connected Device and the Connected Service using session keys. The recommended protocol to be used over RPCA is HTTP Digest protocol [b-RFC7616], the interface between the

Connected Device and the Secure Element is as per the specifications of the underlying Network Technology.

#### **7.2.4** RPDS

The Reference Point is between the Connected Device and the Application Server. It carries the application protocol, which is secured using the keys material agreed between OBF Client hosted in the Secure Element and the OBF Authentication Server.

NOTE – The communication protocol between the Connected Device and the Application Server is not in the scope of this recommendation.

## 7.3 OBF\_Token

A session key independently generated in the Connected Device / User Equipment (UE) as well as in the Authentication Server, by the Authentication Function on the Device and Server, respectively, for establishing a secure association between the Connected Device and the Application provided by the Third-Party Service Provider or IoT Service Provider. 8 OBF Functions

The Functions implemented in the Secure Element, Device and the Servers, which are involved in the Authentication process, are as follows:

## 8.1 The Authentication Function

This function is hosted in the network of the MNO/IoT SP under the control of the issuer of the Secure Element. The Authentication Server, Resource Server, and Secure Element participate in Authentication procedure in which a shared secret is established between the Authentication Server and the OBF Client hosted in the Secure Element by running the bootstrapping procedure over the reference point RPCA as described in the OBF Authorisation Function below.

#### 8.2 Bootstrapping Function

[TBD]

#### **8.3** Client Validation Function

[TBD]

#### 8.4 Key Management Function

[TBD]

## 8.5 OBF Client Function

A function of the OBF Client hosted in the Connected Device that executes the bootstrapping procedure with the Authentication Server and provides the Connected Device with security association to run bootstrapping procedure.

#### **8.5.1** Connected Device Function

An Application calls this function over the reference point RPDS when an application server requires a bootstrapped security association.

#### **8.5.2 OBF** Authorisation Function

The OBF Authorisation Function resides in the OBF Resource Server and validates if the OBF Client has the right to use the authentication for the requested application/service. The OBF Authorisation Function hosts the repository of registered Third Party applications that can be permitted for use by the Device / User. The OBF Authorisation Server maps the Application identities to the OBF\_Token issued to the User by the Authentication Function.

#### **8.6** Other Sub-Functionalities ....

[TBD]

## 9 Capabilities of the OBF Nodes

## 9.1 Common capabilities for all OBF Nodes

All the OBF Nodes are required to have the capability to support:

- transfer of Connected Devices between Authentication Service Providers such as MNOs, and IoT SPs; and
- functions and workflows as specified herein below.

## 9.2 Capabilities of individual OBF Nodes

In addition to the common capabilities described in the sub-section above, the individual capabilities of the OBF Nodes are described below.

#### 9.2.1 OBF Client

OBF Client has the capability to initiate the bootstrapping process to create a repository of trusted Connected Devices and the corresponding Authentication Servers.

#### 9.2.2 OBF Resource Server

OBF Resource Server has the capability to:

- create and upload Keys through OBF Key Management System to the OBF Resource Server and the OBF Client, in cases where the underlying Network Technology system requires the creation of keys by an external element;
- ingest keys through OBF Key Management System, where the underlying Network Technology creates the keys;
- register the Resource Servers and the Resource Server Providers (MNOs and IoT Service Providers);
- to register the Application Servers and the Third Party Application Service Providers;
- provision Third Party Application Service provider applications towards Connected Devices;

#### 9.2.3 OBF Authentication Server

OBF Authentication Server has the capability to initiate the bootstrapping process to create a repository of trusted Connected Devices and the corresponding Authentication Servers.

## 10 Requirements

The OBF may be deployed by an MNO or an IoT SP and used by Third Party Application providers. The requirements for the Open Bootstrap Framework are identified in the clauses below:

## 10.1 Requirements for the OBF Nodes

All the OBF Nodes are required to have support for:

- Published addressability, access and registration processes for Connected Devices and Applications offered by MNOs, IoT SPs or Third Party Service Providers;
- Inter-operability and transferability such as to provide freedom for the end user or buyer to choose services from any MNO, IoT SP or Third Party Application Service Providers without affecting the Authentication Services offered by the OBF; and
- Compatibility with various underlying Networking Technologies, in order to provide the Authentication and Authorization Services using the global identities, key material and crypto algorithm as per the underlying Network Technology layer.

Apart from the above requirements pertaining to all the nodes, additional requirements of the OBF Client, OBF Resource Server and the OBF Authentication Server are as below.

## 10.1.1 Requirements for the OBF Client

The OBF Client is required to be capable of interacting with the Secure Element, which may be a part of the Connected Device or the Connectivity Element.

## 10.1.2 Requirements for the OBF Resource Server

- (a) The OBF Resource Server implementation is required to conform to the following:
- Store the identities and credentials of the Connected Devices and the Applications
- Store the mapping of the stakeholders and custodians with the Connected Devices and the Applications; and
- Provide methods for provisioning of the Applications permitted to be accessed by Connected Devices.
- (b) The Resource Server Key Management Function and the Secure Element must support commonly used security algorithms.

## 10.1.3 Requirements for the OBF Authentication Server

The OBF Authentication Server implementation is required to support:

- The use of global identities as per the underlying Network Technology layer without any change; and
- The use of Pre-Shared Keys or Public Key Infrastructure, either as part of the Network

Technology layer authentication service or as a standalone OBF Authentication Service provided by an IoT SP.

## 10.2 Requirements for the Reference Points

#### 10.2.1 Requirements for the RPAA

The OBF RPAA interface requires that the Authentication Server and Application Server implement mechanisms that:

- secure the communication between the Application Server and the Authentication Server; and
- ensure transfer of the OBF Token from the Authentication Server to the Application Server.

## 10.2.2 Requirements for the RPAR

The OBF RPAR interface requires that the Resource Server provide the Authentication Server with relevant data to be shared with an Application Server.

## 10.2.3 Requirements for the RPCA

The OBF RPCA interface requires that:

- the identification of the OBF Client (Secure Element), and the Connected Device that the Secure Element is attached to, is possible to be undertaken by the Authentication server;
- the mechanism for mutual authentication between the Authentication Server and OBF Client (Secure Element) is implemented by the Authentication Server and the OBF Client; and
- the mechanism for transfer of the OBF\_Token from the Authentication Server to the Application Server is implemented by both sides.

## 10.2.4 Requirements for the RPDS

The OBF RPDS interface requires that:

- The OBF Client and the Authentication Server support the HTTP Digest protocol [b-RFC7616];
- The OBF Client has an implementation that allows the OBF Client to communicate with the Secure Element;
- The Third-Party application running on the Connected Device signals to the OBF Client (Secure Element) when it requires to use the OBF; and
- The Application Server and the Connected Device Application use the OBF\_Token to create new sessions (TLS PSK).

## 10.3 Requirements for the OBF\_Token

The OBF Token is required to be:

- globally unique;
- usable as a key identifier in protocols used in Reference point RPAA; and

- able to provide adequate information to the OBF Authentication Server to make it capable of detecting the domain and the OBF Resource Server of the Connected Device.

## 11 Pre-requisites for the Devices and Application Servers

## 11.1 Pre-requisites for the Devices

Following pre-requisites are required to be fulfilled by the Connected Devices that make use of the OBF:

- Host a Secure Element and have an implementation of the OBF Client in the Connected Device or its Connectivity Element;
- Support for interface between the Connected Device and the Secure Element as per the specifications of the underlying Network Technology; and
- Support for one or more protocols HTTP, MQTT, Web Sockets or COAP.

## 11.2 Pre-requisites for the Application Servers

Following pre-requisites are required to be fulfilled by the Application Servers that make use of the OBF:

- Support for one or more protocols HTTP, MQTT, Web Sockets or COAP, which are used by the Devices in the ecosystem; and
- Have the ability to set local validity conditions of the shared key material according to the local policy; and
- Have the ability to honour lifetime and local validity condition of the shared key material.

NOTE - It is recommended that support for new protocols are added as and when released within the relevant ecosystem.

## 12 Operations and Mechanisms

The following operational workflows are defined for the OBF. However, in the workflows, the details / aspects of Numbering, Identity and Machine KYC management, the Challenge-Response Mechanism adopted for establishment of trust, and the method of session key generation are not covered and are outside the scope of this Recommendation.

#### 12.1 Authentication Workflow

The Authentication Workflow is meant for a User that would like to use a Service or an Application that can benefit from the OBF Authentication.

When a User requires to access an Application from the Connected Device, or the Application requires to exchange data with the Connected Device, it signals to the OBF Client the requirement to use the bootstrap framework for authentication. This process in accomplished in the following steps:

- 1. Bootstrapping is initiated, if it has not been executed previously. Please see section 12.2 below;
- 2. The User request towards the Application server is executed and the application uses a challenge-response mechanism to identify the User and the user responds to the challenge-response mechanism used by the Application; and
- 3. The OBF Client uses the OBF\_Token, which is used to set up a TLS secure connection for any data exchange between the Connected Device application and the Application Server.

NOTE – The mechanism to invoke the OBF Client for initiating the Bootstrap procedure is left to the implementation and not covered in the scope of this recommendation.

The Authentication workflow is described in the diagram below (Figure 4 & 5):

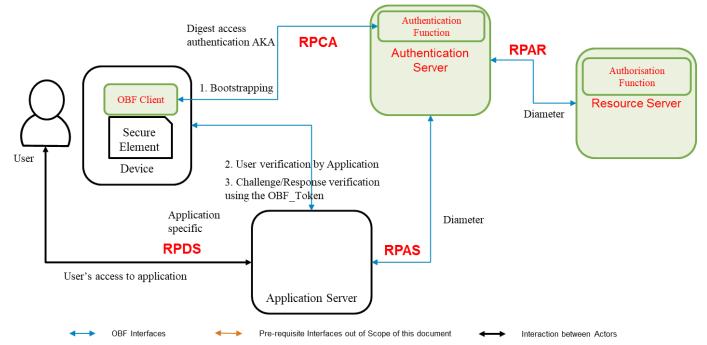


Figure 4: Authentication Workflow

#### **Authentication Workflow**

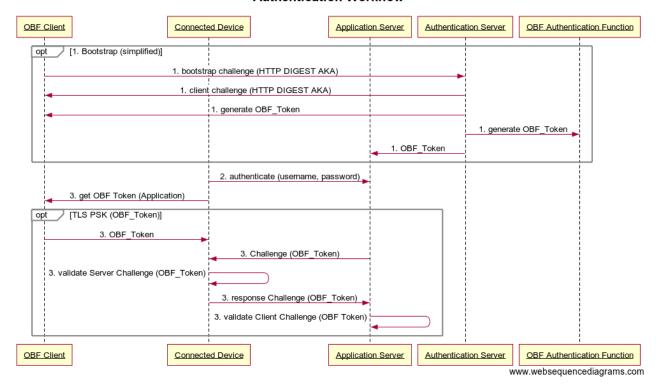


Figure 5: Authentication Sequence Diagram

## 12.2 Key Management during bootstrap Flow

The shared key that exists on both the Secure Element, and in the Key Management System of the Resource Server, is used to authenticate the OBF Client with the Authentication Server. Session Keys are used for securing the communication between the Connected Device and an Application. This process in accomplished in the following steps:

- 1. The Authentication Server will validate the client in the bootstrapping stage;
- 2. The Authentication Server and the OBF Client will mutually challenge each other to validate credentials;
- 3. The Resource Server validates if the User has the right to use the authentication for the given Application;
- 4. When the mutual authentication has completed the OBF Client and Authentication Server agree on the OBF\_Token; and
- 5. The OBF\_Token is provided to the Application Server for use in subsequent security associations.

Note: The steps 1, 2, 3 are a part of the Digest access authentication AKA.

The Bootstrapping and the Session Key management process is described in the diagram below (Figure 6 & 7):

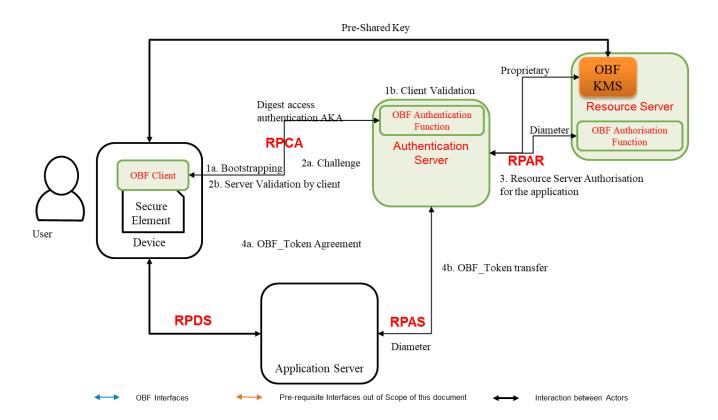


Figure 6: Bootstrapping and Session Key Management

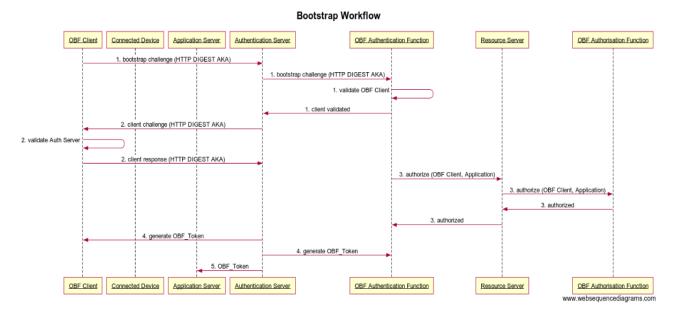


Figure 7: Bootstrap and OBF Token generation Sequence

## 12.3 Changing of Authentication Provider Flow (Asymmetric keys)

A User may change the Connectivity Provider, but still may want to continue the use of Services which are supported by the OBF Authentication. The Authentication Provider may be changed as per the mechanism defined below:

- 1. User requests new Authentication Services Provider for its services;
- 2. The new Authentication Services Provider completes the Machine KYC;
- 3. The new Authentication Service Provider provides its Public Key to the old Authentication Service Provider with a request to transfer the User's Account to the new Authentication Service Provider;
- 4. The old Authentication Services Provider uses its Private Key to update the Secure Element of the User with the Public Key of the New Authentication Services Provider;
- 5. Upon successful confirmation of the transfer the new Authentication Services Provider informs the Application Services Providers about the change in the OBF\_Token for a User; and
- 6. The Application Service Provider uses the new OBF\_Token along with embedded connectivity identity to verify the User.

The Process is described in the diagram below (Figure 8 & 9):

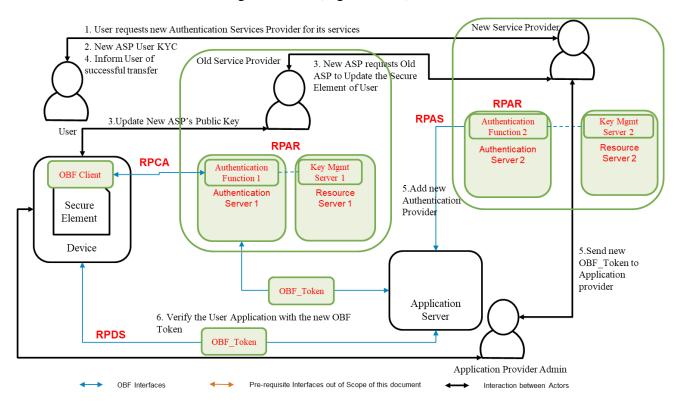


Figure 8: Authentication Provider Switch (Asymmetric keys)

## Authentication Provider Change (Asymmetric Keys)

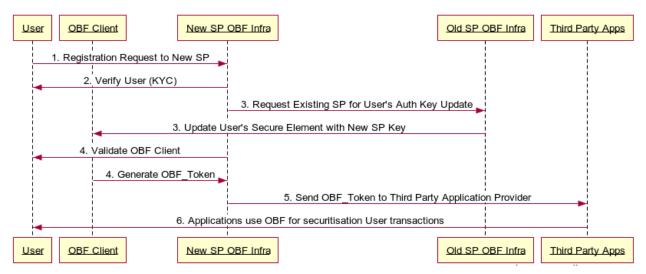


Figure 9: Authentication Provider Switch (Asymmetric keys) Sequence

## 12.4 Changing of Authentication Provider Flow (Symmetric keys)

The User of the service has to approach the new IoT Service Provider / Mobile Operator for enabling the use of the Authentication Services. The Steps for such a transfer are described below:

- 1. User requests new Authentication Services Provider for its services;
- 2. The new Authentication Service Provider requests existing Authentication Service Provider for User's Shared Keys;
- 3. The new Authentication Services Provider uses the old key to update the Secure Element with a new key following the Machine KYC;
- 4. The new Authentication Services Provider informs the User and the old Authentication Services provider of the successful confirmation of the transfer to the new Authentication Services Provider;
- 5. Upon successful confirmation of the transfer the new Authentication Services Provider informs the Application Services Providers about the change in the OBF\_Token for a User;
- 6. The Application Service Provider uses the new OBF\_Token along with embedded connectivity identity to verify the User.

The Process is described in the diagram below (Figure 10 & 11):

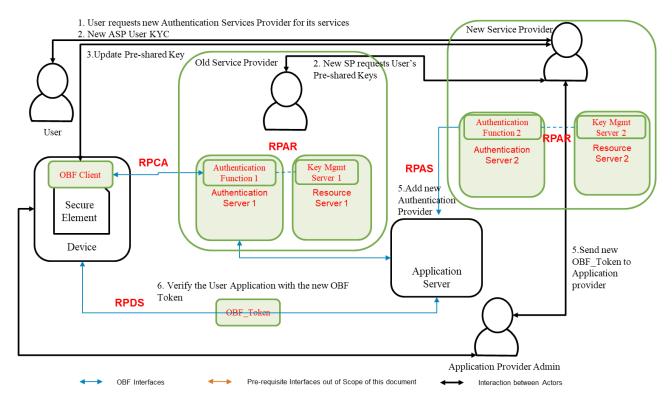


Figure 10: Change Authentication Service Provider (Symmetric Keys)

## Authentication Provider Change (Symmetric Keys)

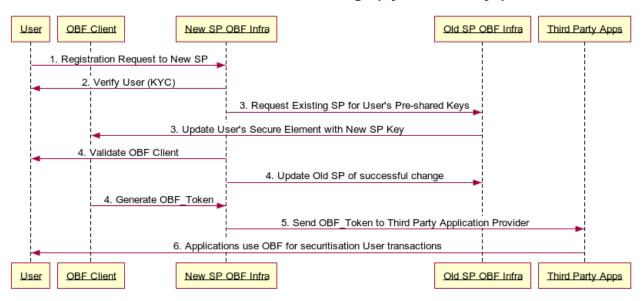


Figure 110: Change Authentication Service Provider (Symmetric Keys) Sequence

## Appendix I

#### **Explanation of the use case example**

(This appendix does not form an integral part of this Recommendation.)

This appendix provides explanation of the use case examples of OBF. In this use case, the background, the device functions and the sample data flow has been described.

## I.1 Background and Diversified multi-stakeholder eco system

The Ecosystem comprises of the following Actors

- a. MNO or IoT SP: Supplier of the SIM and Secure Element
- b. Device Manufacturer manufacturer of the Device with the embedded SIM / Secure Element
- c. Vehicle Manufacturer manufactures of the vehicle with the embedded device, SIM and Secure Element
- d. Buyer the entity or person that pays for the Vehicle
- e. Application Provider the entity that provides the Application for registration, tracking and transfer of the vehicle
- f. Certifying Agency the entity that Certifies the Device and the Application
- g. Trust Centre the Agency responsible for the registration and enforcement of Vehicle rules, typically a State actor

## I.1.1 Background

Indian automotive standard body has laid down a Standard (Automotive Indian Standard AIS140) for the registration and tracking of public service vehicles, including the communication between Vehicle Tracking Device (VTS) and a Vehicle Tracking and Alarms Management Server (VTAMS)

As per this standard, the VTS device sends various data packets to the VTAMS server like Position-Velocity-Time Data, Panic Alarm, Safety Alerts, Health Data, Diagnostics etc. VTAM Server controls the devices by sending various commands to VTS device; like get device diagnosis, configuration command, Panic Alarm Acknowledgement, Panic Alarm Closure etc. Communication from device to server and server to device is taking place over SMS and TCP/IP channel.

Given the mission critical nature of the service, the VTAMS server is having mechanisms to establish the Integrity, Identity, Authenticity and Trust to ensure the secure and trustful implementation of public safety for the citizens.

#### I.1.2 Diversified multi-stakeholder eco system

In continuation of background, it is also important to describe the diversified eco system which will enable the AIS140 standard in India.

1. There are more than 40 VTS device manufacturer who are supplying the VTS devices for Public Transport Vehicles

- 2. Few device manufacturers are designing and manufacturing the devices from ground up and few are assembling the devices and controlling the firmware only. May devices are constrained devices and are designed for specific purpose only.
- 3. There are 4 major MNOs (Mobile Network Operators) providing the communication channel.
- 4. There are multiple IoT Service Providers, providing the end to end services
- 5. There are multiple SIM Manufacturer, supplying the SIM Cards to IoT SP or OEM Directly
- 6. There are more than 30 States that will implement their own Application Servers at the State Data Centres
- 7. There are dozens of Application Service Providers who will license the Tracking and Alarms Management Systems to individual States

#### I.2 Use case

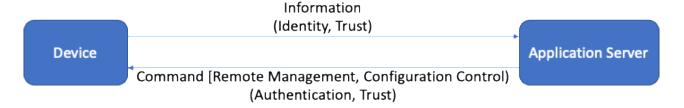
This use case is for Remote Manageable basic vehicle tracking devices (without crypto functionality) with embedded SIM (Secure Element). In this use case, device is sending health, diagnosis and other data to national backend system (Application Server). Device is also receiving configuration change command (like application server IP change) from National Backend System (Application Server).

When device is sending data to National Backend System (Application Server), then:

- 1. Application server is able to identify the device correctly
- 2. Application server is able to check the data integrity which means no one in between have changed the data
- 3. Application server is be able to identify replay attack from a malicious entity
- 4. No one in between device and application server should be able to read the data being sent by device

Similarly, when National Backend System (Application Server) is sending command, like application server address change, to device:

- 1. Device is able to identify that this request is coming from authorized application server
- 2. Device is able to check the data integrity which means no one in between have changed the
- 3. Device is able to identify replay attack from a malicious entity
- 4. No one in between application server and device should be able to read the data being sent



**Figure I.1: Device-Application Server Communication** 

## I.2.1 Important consideration for security

Following are important consideration for security implementation:

1. The tamper proof identity of the SIM / Secure Element (IccID / EID) is used as the primary identifier for the connected device

- 2. Appropriate mechanisms are followed for the generation and sharing of Security key between the SIM / Secure Element and the Authentication Server
- 3. The NAF and the OBF interact securely following the standards prescribed by 3GPP GAA.

## I.2.2 Functions required

Following functions are required on device, secure element and application server to meet the mentioned security requirement "see clause I.2.1":

#### **I.2.2.1 Device Functions**

#### (a) Validate Checksum Function

This function is used by device to validate the checksum of the incoming data. This will ensure the **Data Integrity**. If checksum is not matched, then device will not process the data further and ignore it.

## (b) Decrypt Encrypted Server Data Function

When Device receives data from an application server (like configuration change command), it will first establish the data integrity. Once the data integrity is established, the M2M device will send the data to Secure Element for decryption.

The purpose of the function is to authenticate the Application Server to the Device and protect the communication from man in the middle / replay attacks.

## (c) Encrypted Device Data Function

This function is used by Device when device is sending any data (like Health Packet or Diagnosis Data or PVT [Position, Velocity, Time] data) to an Application Server.

#### **I.2.2.2 Secure Element Functions**

#### (a) Decrypt Data Function

This function is called by device and responded by the Secure Element with the result that the Secure Element decrypts the Server Encrypted Data by the use of a key from a specified key index.

#### (b) Encrypt Device Data Function

This function is called by device and responded by the Secure Element with the result that the Secure Element encrypts the Device Data by the use of a key from a specified key index.

## I.2.2.3 Application Server Functions

## (a) Key Import Function

This function is used by Application Server to import encryption/decryption keys for the SE (Secure Element) from a trusted source. Establishing trusted source is out of scope of this explanation.

## (b) Decrypt Device Data Function

This is function is used by Application Server to request the decryption of incoming data from the device. Application server establishes 'Identity' and 'Authenticity' of the incoming Device Data request using this function.

## (c) Encrypt Server Data Function

This is function is used by Application Server to request the encryption of data intended to be sent to a device (e.g. a command, like configuration change). When called, this function adds TRUST data which is used by device to establish mutual authentication with the server.

## **I.2.3** Application Server to Device flow (Sample)

Following is a sample data flow for 'Command (Remote Management, Configuration Control)' sent from Application Server to Device.

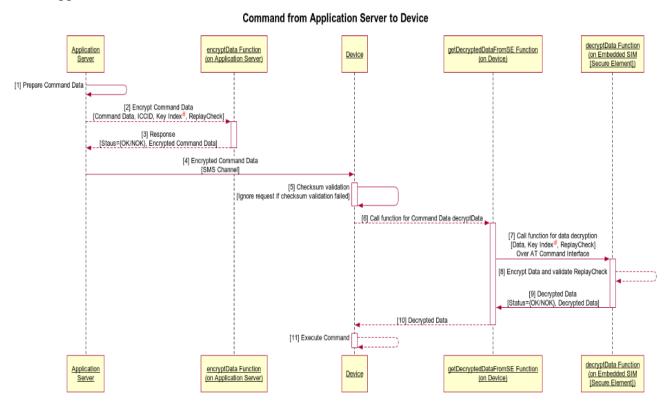


Figure I.2: Application Server to Device Communication Flow

NOTE 1-# In future, one-time session key, shared using public/private key and crypto challenge could be used instead of fixed keys

## - 30 -SG13-TD416/WP3

## Bibliography

[b-RFC 6733]	IETF, Request for Comments: 6733 (October 2012), Diameter Base Protocol
[b-RFC 7155]	IETF, Request for Comments: 7155 (April 2014), <i>Diameter Network Access Server Application</i>
[b-RFC 7616]	IETF, Request for Comments: 7616 (September 2015), HTTP Digest Access Authentication.